

# SШISSPEARL

# Facades





# Index

### About Swisspearl

Material & Sustainability	12-13
Tradition & Strong Values	14-15
Poar vontilated Facado System	16 17

### **Colour Families**

Patina Original NXT

Patina Inline NXT

Patina Rough NXT

Natural	
Carat	20-25
Gravial	26-29
Vintago	30-33
Vintago Reflex	34-37
Avera	38-41
Reflex	42-45
Nobilis	46-49
Terra	50-53
Planea	54-57
Zenor	58-61
Authentic	

62-65

66-69 70-73


### **Designing Possibilities**


Freeform	76-77
Custom Cut	78-79
Engraving	80-81
Perforation	82-83

### Service

Warranty & Material properties	86
Advice	87











# Respect for People and the Environment



### Fascination with fibre cement - a highly resistant and durable building material

Fibre cement has long been an excellent material for design and construction due to its wet formability and exceptional strength when dry. Its durability and reliability are achieved through a precise material composition that is subject to constant research and further development. The production process is a combination of many years of experience in traditional manufacturing and innovative further developments based on the latest findings.







Our fibre cement consists of cement, pulp, water, plastic fibres and air. The combination of these ingredients results in a durable building material that is also lightweight compared to other cement materials. Holding the material reveals its homogeneous nature and surface quality. Its appearance highlights the unique character and natural texture.



Fibre cement is an extremely versatile material that can be used in a variety of ways. Optimally coordinated raw materials and a consistent inventive spirit form the recipe for success of a product that has remained on trend for over 100 years and has become an integral part of architecture.

# Tradition and Innovation – We Build on Strong Values



As a Swiss family-owned company, we think in terms of generations and have been doing what we do best for decades: With curiosity, passion and commitment, we create innovative and durable fibre cement products for facades, roofs, interior finishing and gardens.

Today, the Swisspearl Group is headquartered in Niederurnen, in the heart of the Swiss Alps. One of the first production facilities for fibre cement was founded here in 1903. The success story of our fibre cement began in Vöcklabruck in 1894. The place where it was invented by Ludwig Hatschek.

Today, the traditional production process is combined with state-of-the-art technology. We are proud of our leading position in the innovation and technology of this material, which is used worldwide in the design of architecture and living spaces.

Swisspearl stands for Swiss quality – worldwide.





It is our goal to become the number one in the field of high-quality fibre cement. By always aiming that little bit higher, with a mindset that is always ahead of the game, and achievements that always go a little further than others on the market, we transform living spaces into dream homes.

However, there is much more to over 125 eventful financial years, namely pioneering spirit, expertise and the courage to break new ground – for a stable future.



Every step counts in construction projects. This also applies to manufacturers. Thanks to the long tradition behind our group of companies, experienced employees are able to produce high-quality fibre cement products from optimally coordinated raw materials with expertise, precision and craftsmanship. The interplay between tradition and innovation has made the use of fibre cement products possible in buildings all over the world for over 100 years.

**Building for** 

Swisspearl

long term with

The rear-ventilated mounted facade

With Swisspearl, you are choosing a premium

Numerous construction types and materials

supplier of rear-ventilated mounted facades.

of the facade are available for selection.

regarded as a high-quality and ecological

The rear-ventilated mounted facade is

variant. No other facade system can

**Energy-efficient** 

The intelligent layer structure of the rear-

component specially suited for each func-

penetrate from the outside to the masonry

space ensures optimal drying of the moisture

energy efficiency and guarantees an ideal

A facade with Swisspearl fibre cement panels

thermal and weather protection and extremely

comfort and permanent functional reliability

which quickly leads to unpredictable costs,

long-lasting, secure building shell for decades.

easy maintenance. This ensures outstanding

in the long term. Susceptibility to damage,

is thus reduced to a minimum. Swisspearl facades stand for lasting protection, comfort

and cost-effectiveness and guarantee a

impresses above all with highly efficient

and healthy indoor climate all year round.

**Durable and economical** 

ventilated mounted facade provides a

tion of the outer wall. Moisture cannot

and insulation, while the rear-ventilated

coming from the inside. This increases



Rivets or screws are used for visible mounting. These can be deliberately selected to accentuate the contrast or harmonise with the colour of the facade panel. This creates vibrant contrasting or classically simple facades.

### **Mounting types**

In addition to the selection of colours, formats and surface structures, the design of facades also includes a choice of mounting methods for the facade panels. Different mounting methods allow a variety of design options. Swisspearl facade panels can be mounted with both visible and invisible solutions. Swisspearl offers a complete system that includes the fibre cement panels and the corresponding mounting technology.



### Visible mounting

Visible mounting of the fibre cement panels with coloured rivets



17

Invisible mounting with the Swisspearl Sigma 8 Pro system

### Invisible mounting

We offer various options for the invisible mounting of Swisspearl facade panels, developed in-house by Swisspearl or in cooperation with our partners. Give the building shell an impressive and elegant appearance with an invisible facade mounting solution. The panels are mounted with anchors and brackets on the back so that the surface material of the fibre cement panels shines in its full glory from the front without visible rivets or screws.

implement the requirements for heat and moisture protection, as well as fire and sound insulation, in such a simple and visually appealing way. 5



1 Supporting structure, 2 Substructure, 3 Thermal insulation 4 Rear ventilation space, 5 Swisspearl fibre cement panels





# **CARAT**



The naturally dried colour line Carat creates clear expressiveness through a translucent, lightly pigmented surface. The through-colouring of the fibre cement panels creates monolithic and elegant-looking building envelopes.

The 20 shades of the Carat colour line range from light to dark and from cool to warm shades, thus offering a particularly varied colour spectrum. Carat is independent and simple and at the same time offers numerous colour combinations.

Optionally, Carat is also available with a special HR coating that offers greater scratch resistance and protection against heavy soiling and graffiti.



House RnEve, Mönchhof, Austria. Architect: ad2 Architekten, Weiden am See, Austria. Photographer: Meraner & Hauser OHG/SNC, Bolzano, Italy.

### Technical data

### Panels

The panel is coloured through.

Coating: Translucent lightly pigmented

### Panel format

### Swisspearl Largo:

Maximum usable format 3050 x 1250 mm, panel thickness 8 mm and 12 mm

For a detailed summary of the sizing and color options, please refer to our delivery program.

### Mountina

Visible on wooden substructure: Screw with painted heads

Visible on metal substructure: Blind rivets with painted heads

Invisible on metal substructure: Undercut anchors

### Technical data

Detailed information can be found in the DIM – "Design and Installation Manual Largo".



Crystal 8010



Granite 8062



Anthracite 8021



Granite 8060

Anthracite 8020



Granite 8061



Azurite 8040



Anthracite 8023



Anthracite 8024



### Colours

20 standard colours.

### Special coating Carat HR (optional)

Carat HR (high-resistance) is a special transparent coating that has a high scratch resistance and offers protection against heavy soiling and graffiti. Carat HR is available in all Carat standard colours.







OMRRK National Museum, Budapest, Hungary. Architect: Narmer Építészeti Stúdió, Budapest, Hungary. Photographer: Meraner & Hauser OHG/SNC, Bolzano, Italy.



The OMRRK National Museum in Budapest was planned in an arrangement of four wings on the top two floors, running perpendicular to the main axis of the building. This strategy reduces the size of the building and allows the design of spaces with natural light from two directions. The facades are clad in custom coloured large-format Swisspearl panels.

# GRAVIAL

Unique interplay between light and shadow.
The straight, geometrically grooved surface offers countless possibilities for creating a special design accent.



# **GRAVIAL**



Gravial is a naturally dried fibre cement panel with a linear milled surface structure and translucent coating. Depending on the time of day and the angle of view it creates an impressive play of light and shadow. With the exception of one brown tone, the colour line moves in soft grey tones from white to black.



Ivory 3099



Crystal 125



Amber 723



# Ivory 3090

Granite 624



Anthracite 3020

### Technical data

### **Panels**

The panel is coloured through or grey based. Coating: Translucent pigmented

### Swisspearl Largo:

Maximum usable format 3050 x 1250 mm, panel thickness 12 mm

For a detailed summary of the sizing and color options, please refer to our delivery program.

### Colours

6 standard colours.

### Mounting

Visible on wooden substructure: Screws with painted heads

Visible on metal substructure: Blind rivets with painted heads

Invisible on metal substructure: Undercut anchors

Detailed information can be found in the "DIM - Design and Installation Manual Gravial".



Fiches Nord, Lausanne, Switzerland. Architect: Züst Gübeli Gambetti Architektur und Städtebau AG, Zurich, Switzerland. Photographer: Roger Frei, Zurich, Switzerland.

# **VINTAGO**

Naturally authentic, raw, vibrant and unique.
The sanded surface underlines the purity
of the fibre cement panel.


# <u>VINTAGO</u>



Vintago is a naturally dried fibre cement panel, which appeals with a sanded and slightly rough surface. Through the sanding process with a rough abrasive grit, the interior and the originality of the fibre cement board is discreetly carried to the outside. The resulting robust texture of the fibre cement panels disrupts homogeneous surfaces without being obtrusive.

Due to its coloration through the mixing of colour pigments into the basic mass of the fibre cement panel, the Vintago colour family is a good choice for special cuts and individual design possibilities for interiors and on the facade.

With light and dark shades of gray and brown, a white and a black shade, as well as coloured shades of green, blue and red, the Vintago colour family offers a multifaceted range. However, the rather cool tones share one thing: they authentically express the structure of the fibre cement created by the sanded character.



MFH, Zuzwil, Switzerland. Architect: Trunz + Wirth AG, Henau, Switzerland. Photographer: Meraner & Hauser OHG/SNC, Bolzano, Italy.



VI021

### Technical data

### **Panels**

The panel is coloured through.

Coating: Transparent High-Resistant

### Panel format

### Swisspearl Largo:

Maximum usable format 3050 x 1250 mm, panel thickness 8 mm

For a detailed summary of the sizing and color options, please refer to our delivery program.

### Colours

Wide selection with 10 standard colours. Deviations in the colour shades of the different panels are a natural part of the production properties underlining the vibrant character of the material.

### Mounting

Visible on wooden substructure: Screws with painted heads

Visible on metal substructure: Blind rivets with painted heads

Invisible on metal substructure: Undercut anchors

### Technical data

Detailed information can be found in the DIM – "Design and Installation Manual Largo".

# VINTAGO-REFLEX

Raw, vibrant with a shiny appearance. The polished surface combined with a reflective surface gives a slightly raw but vibrant, glossy appearance.



# VINTAGO - REFLEX



The naturally dried and solid-coloured colour line Vintago-Reflex combines the dynamic surface textures of the two Swisspearl colour lines Vintago and Reflex. The sanded, slightly rough fibre cement panel is simultaneously given a slightly shimmering character by the submixture of reflective pigments in the surface coating. This special composition gives facades and interiors a remarkably beautiful appearance.

The three shades white, silver and black can be impressively combined with the Vintago and Reflex colour lines, opening up completely new design possibilities.



Inspiration atelier 522.



VIR 9292



VIR 9000



VIR 9221

### Technical data

### **Panels**

The panel is coloured through. Coating: Iridescent, opaque

### Panel format

### Swisspearl Largo:

Maximum usable format 3050 x 1250 mm, panel thickness 8 mm

For a detailed summary of the sizing and color options, please refer to our delivery program.

### Colours

3 standard colours

### Mounting


Visible on wooden substructure: Screws with painted heads

Visible on metal substructure: Blind rivets with painted heads

Invisible on metal substructure: Undercut anchors

### Technical data

Detailed information can be found in the DIM – "Design and Installation Manual Largo".



# **AVERA**




Avera is a naturally dried and through coloured fibre cement panel with a dynamic production process that gives it an unmistakably natural and authentic texture. The colour range around Avera is composed of versatile and combinable shades that ideally bring out the cloudy look of the colour line.

The highly resistant standard coating makes these panels particularly scratch-resistant and protects them from heavy soiling and graffiti. The transparent coating allows the natural appearance of the fibre cement to shine through, creating a lively surface look with varied texture and dynamic colour tones.



House on Haliburton Lake, Ontario, Canada. Architect: +VG, Toronto, Canada. Photographer: David Whittaker Photographer Inc., Toronto, Canada.



### Technical data

### **Panels**

The panel is coloured through.

Coating: Transparent High-Resistant

### Panel format

### Swisspearl Largo:

Maximum usable format 3050 x 1250 mm, panel thickness 8 mm

For a detailed summary of the sizing and color options, please refer to our delivery program.

### Colours

9 standard colours.

Deviations in the colour shades of the different panels are a natural part of the production properties underlining the vibrant, expressive character of the material.

### Mounting

Visible on wooden substructure: Screws with painted heads

Visible on metal substructure: Blind rivets with painted heads

Invisible on metal substructure: Undercut anchors

### Technical data

Detailed information can be found in the DIM – "Design and Installation Manual Largo".

# REFLEX Shiny look with metallic effects. The reflective surface coating gives the panel an expressive and shiny appearance.

### 45

# REFLEX



Reflex is a through coloured, naturally dried fibre cement panel with a reflective surface coating, which creates a different return of the light. Depending on the viewing angle, this creates a restrained, shimmering look on the surface.

The colour world around Reflex ranges from seven shades of black and grey, each with a slightly green tonality, to two warm white tones and three bronze red-brown tones. With its nuanced reflective pigments, Reflex presents itself with an independent and noble character.



DC International School, Washington, USA. Architect: Perkins Eastman DC, Washington, USA. Photographer: Brycen Fischer, Baltimore, USA.



### Technical data

### Panels

The panel is coloured through.

Coating: Iridescent, opaque High-Resistant

### Panel format

### Swisspearl Largo:

Maximum usable format 3050 x 1250 mm, panel thickness 8 mm and 12 mm

For a detailed summary of the sizing and color options, please refer to our delivery program.

### Colours

12 standard colours.

### Mounting

Visible on wooden substructure: Screws with painted heads

Visible on metal substructure: Blind rivets with painted heads


Invisible on metal substructure: Undercut anchors

### Technical data

Detailed information can be found in the DIM – "Design and Installation Manual Largo".



# **NOBILIS**



Nobilis is a grey panel with a translucent, lightly pigmented surface that highlights the fibre cement texture in all its natural beauty and elegance. The colour family combines 13 shades of brown, blue, green and grey, both warmer and cooler hints of grey. The sophisticated shades of Nobilis create an effortless aesthetic and elegant lightness.

As a naturally dried and lightly pigmented fibre cement panel, Nobilis is restrained and precisely because of this becomes an aesthetic eye-catcher. Whether deliberate combinations of soft grey tones or expressiveness through unity – Nobilis lends simple elegance to facades and interiors.



House XL, Pot na Črnile, Slovenia. Architect: SONO Arhitekti, Lokavec, Slovenia. Photographer: Meraner & Hauser OHG / SNC, Bozen, Italy.



Anthracite 221

### Technical data

### **Panels**

The panel is grey based.

Coating: Translucent lightly pigmented

### Panel format

### Swisspearl Largo:

Maximum usable format 3050 x 1250 mm, panel thickness 8 mm; 12 mm panels only available in the format 2510 x 1250 mm

For a detailed summary of the sizing and color options, please refer to our delivery program.

### Colours

13 standard colours.

### Special coating Nobilis HR (optional)

Nobilis HR is a special transparent coating that has a high scratch resistance and offers protection against heavy soiling and graffiti. Nobilis HR is available in all Nobilis standard colours.

### Mounting

Visible on wooden substructure: Screws with painted heads

Visible on metal substructure: Blind rivets with painted heads

Invisible on metal substructure: Undercut anchors

### Technical data

Detailed information can be found in the DIM – "Design and Installation Manual Largo".

# TERRA

Earthy, warm atmosphere.
The finely coordinated colours are reminiscent of earthy tones and give the building shell an earthy, natural look.

# **TERRA**



Terra is a naturally dried grey fibre cement panel with a translucent, strongly pigmented surface. The name Terra represents the epitome of the character for the earthy warm tones.

Without noticeably large colour gradations, Terra manages to go from a light to a very dark brown with 6 tones, while preserving the harmony of the colour family. The finely balanced colours are reminiscent of earth tones and give the building envelope an earthy, natural look. Terra allows buildings to merge with their natural surroundings, giving them an approachable warmth and comfort without losing their strength and expressiveness.



Inspiration atelier 522.







Amber 753



Amber 755



Amber 752



Amber 754



Amber 756

### Technical data

### **Panels**

The panel is grey based. Coating: Translucent strongly pigmented

### Panel format

### Swisspearl Largo:

Maximum usable format 3050 x 1250 mm, panel thickness 8 mm; 12 mm panels only available in the format 2510 x 1250 mm

For a detailed summary of the sizing and color options, please refer to our delivery program.

### Colours

6 standard colours.

### Mounting

Visible on wooden substructure: Screws with painted heads

Visible on metal substructure: Blind rivets with painted heads


Invisible on metal substructure: Undercut anchors

### Technical data

Detailed information can be found in the DIM - "Design and Installation Manual Largo".




# **PLANEA**



Planea is a naturally dried grey fibre cement panel with an opaque, strong surface coating. Strong, vibrant and particularly colour-intensive are also the shades of the colour family, which is composed of two sunny yellows, two refreshing greens and four pastel to dark reds. Fine gradations of white and light grey and a strong shade of black form an exciting addition to the colour palette and allow for strong contrasts or gentle accentuation.

The matt, smooth surface highlights the clear and intense colours, making them particularly expressive. Planea can be used to create a colour-intensive building envelope that brings a bright contrast to the surroundings.



Bergi Music and Art Primary School, Garkalnes Novads, Latvia. Architect: Ozola & Bula, Riga, Latvia. Photographer: Meraner & Hauser OHG/SNC, Bolzano, Italy.



### Technical data

### **Panels**

The panel is grey based. Coating: Opaque

### Panel format

### Swisspearl Largo:

Maximum usable format 3050 x 1250 mm, panel thickness 8 mm and 12 mm.

For a detailed summary of the sizing and color options, please refer to our delivery program.

### Colours

11 standard colours.

Special colours available on request.

### Mounting

Visible on wooden substructure: Screws with painted heads

Visible on metal substructure: Blind rivets with painted heads

Invisible on metal substructure:
Undercut anchors

### Technical data

Detailed information can be found in the DIM – "Design and Installation Manual Largo".

# ZENOR

Simple elegance.
The selected range offers cost-effective yet high-quality implementation.

### Panel format

Swisspearl Largo:

Maximum usable format 3050 x 1250 mm, panel thickness 8 mm and 12 mm

For a detailed summary of the sizing and color options, please refer to our delivery program.

61

### Colours

16 standard colours.

### Special coating Zenor HR (optional)

Zenor HR (high-resistance) is a special transparent coating that has a high scratch resistance and offers protection against heavy soiling and graffiti. Zenor HR is available in all Zenor standard colours.

### Mounting

Visible on wooden substructure: Screws with painted heads

Visible on metal substructure:
Blind rivets with painted heads


Invisible on metal substructure: Undercut anchors

### Technical data

Detailed information can be found in the DIM – "Design and Installation Manual Largo".



Zenor is a large-format fibre cement panel with an opaque coating. The selected colour range offers cost-effective yet high-quality implementation from production to assembly. All-round protection for building shells with simple elegance.



AHS Wien West, Vienna, Austria. Architect: Shibukawa Eder Architects / FP Architekten, Vienna, Austria. Photographer: Kurt Kuball, Vienna, Austria.



69055

41055

67159

# PATINA ORIGINAL NXT

Natural, vibrant structures are created by a textured surface that develops a unique patina over time.

# PATINA ORIGINAL NXT



Patina Original NXT is a coloured fibre cement panel with a textured surface that stylishly showcases the character of the material. The texture emphasises the fibres and the characterful properties of the raw materials. As the seasons change, a subtle patina is created that tells the story of the building and brings its facade to life.

As the panel develops a beautiful patina over time, it gives the building a unique, aesthetic appearance with small, subtle variations in the surface.

Due to the slight sanding, it is important to ensure that Patina Original NXT panels are installed in the correct direction.



Visionshuset, Ålborg, Denmark. Architect: KPF arkitekter, Ålborg, Denmark. Builder: C.W. Obel Ejendomme A/S, Ålborg, Denmark. (1st generation Patina)



### Technical data

### **Panels**

The panel is through coloured and very finely ground on the visible side. This preserves the structure of the fibre cement and creates a deliberately vibrant character. The panel surfaces are hydrophobized on all sides.

### Panel format

Maximum usable format 3050 x 1250 mm, panel thickness 8 mm

For a detailed summary of the sizing and color options, please refer to our delivery program.

### Colours

11 standard colours.

Deviations in the colour shades of the different panels are a natural part of the production properties underlining the vibrant character of the material.

### Mounting

Visible on wooden substructure: Screws with painted heads

Visible on metal substructure (aluminium or steel): Blind rivets with painted heads

### Technical data

Detailed information can be found in the DIM - "Design and Installation Manual".

# PATINA INLINE NXT Light and shadow in the rhythm of time. Linear milled indentations create a dynamic appearance.

# PATINA INLINE NXT



Patina Inline NXT is a through coloured fibre cement panel with a linear milled surface structure. The indentations create an atmospheric play of shadows, which changes depending on the time of day and viewing angle. A fine patina will form on the surface over time.

The restrained colours, which range from white to beige to a dark grey, create a stylish harmony in combination with the milled surface.



Långsjöskolan Huddinge, Segeltorp, Sweden. Architect: Tyréns, Sweden and Arkitema Architects, Denmark. Photographer: Barabild Sverige AB, Stockholm, Sweden.











P 070

### Technical data

The panel is coloured through with linear milled structural grooves. This gives the building a unique 3D effect and a dynamic appearance. The panel surfaces are hydrophobized on all sides.

Maximum usable format 3050 x 1250 mm, panel thickness 9,5/8 mm

For a detailed summary of the sizing and color options, please refer to our delivery program.

### Colours

5 standard colours. Deviations in the colour shades of the different panels are a natural part of the production properties underlining the vibrant character of the material.

### Mounting

Visible on wooden substructure: Screws with painted heads

Visible on metal substructure (aluminium or steel): Blind rivets with painted heads

### Technical data

Detailed information can be found in the DIM - "Design and Installation Manual".

# PATINA ROUGH NXT

Unique, rough, versatile. The rough surface gives it a distinctive character.


### 73

# PATINA ROUGH NXT



Patina Rough NXT is a through coloured fibre cement panel that creates a varied appearance due to its rough, sandblasted surface. Subtle variations in colour and texture make each panel unique. Like all variants of the Patina NXT series, Patina Rough NXT forms a fine coating over the years, which gives the facade an individual character.

The exquisite shades support the rough surface in its expressiveness and form a harmonious combination with the other Patina NXT products.



Vigtil Terrasse, Trondheim, Norway. Architect: Per Knudsen Arkitekter, Trondheim, Norway. Photographer: Kristoffer Wittrup, Atelier Ilsvika, Trondheim, Norway. (1st generation Patina)





P 545



P 020



P 045



P 070

### Technical data

### Pane

The panel is through coloured and has a velvety, textured surface on the visible side. The panel surfaces are hydrophobized on all sides. Their appearance is reminiscent of natural materials, such as naturally aged sandstone.

### Panel format

### Swisspearl Largo:

Maximum usable format 3050 x 1250 mm, panel thickness 8 mm

For a detailed summary of the sizing and color options, please refer to our delivery program.

### Colours

5 standard colours.

Deviations in the colour shades of the different panels are a natural part of the production properties underlining the vibrant character of the material.

### Mounting

Visible on wooden substructure: Screws with painted heads

Visible on metal substructure (aluminium or steel): Blind rivets with painted heads

### Technical data

Detailed information can be found in the DIM – "Design and Installation Manual".



# Freeform

More than right angles: Free shapes add a new dimension to the scope of design.

Thanks to the high formability of the freshly mixed material, fibre cement can be used to create free shapes that open up unimagined possibilities for the facade. Whether organic bodies, curved lines, inclined surfaces or free-flowing facade cladding in textile look – complex shapes can be achieved far beyond the conventional. Of course, our free forms offer all the advantages of the material.

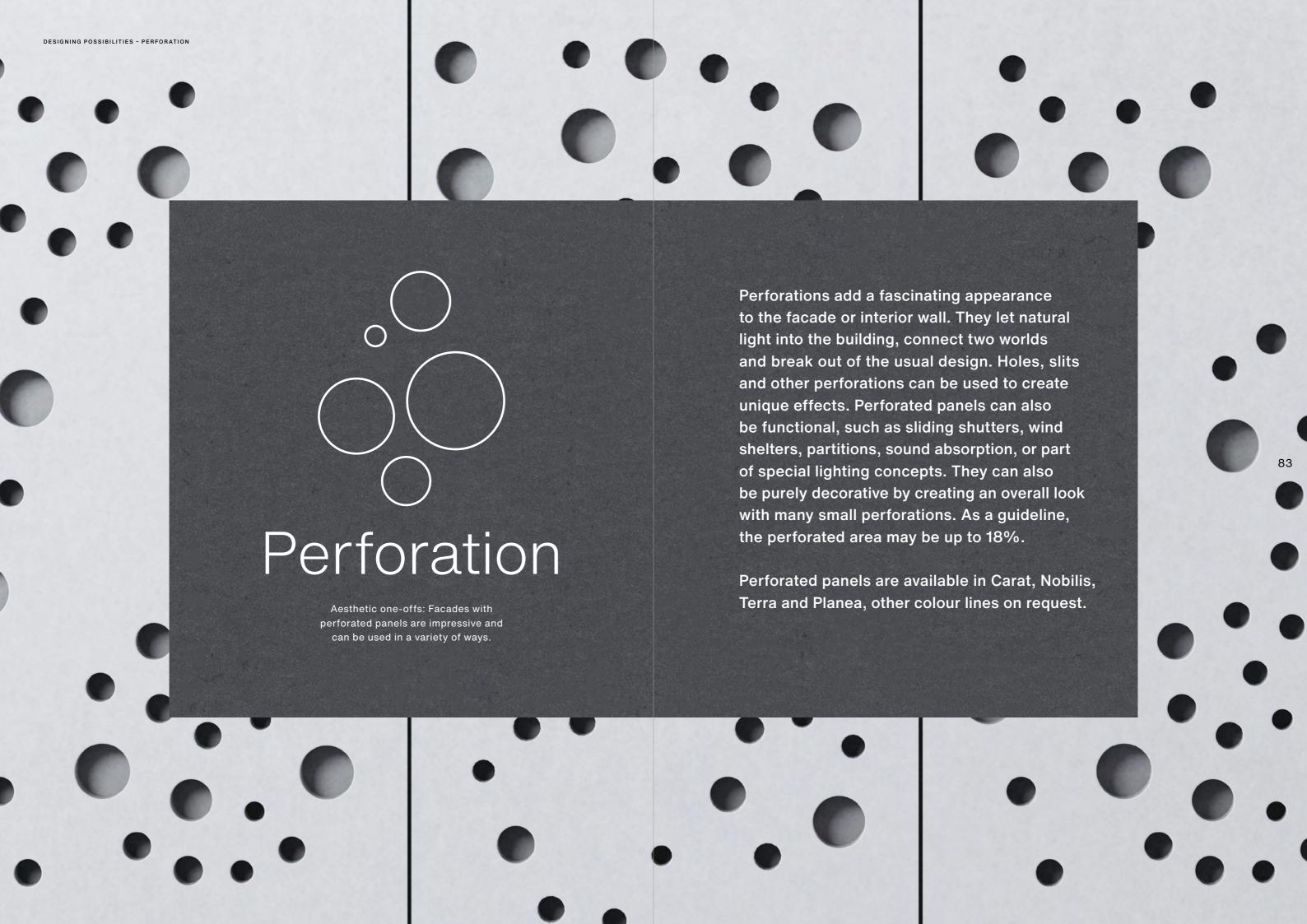


# Engraving

Defining impressions: With engraved elements, shapes and patterns can be integrated directly into the facade. From fine details to large-scale motives.

Geometric shapes, individual patterns, company logos or image motives can be engraved on fibre cement panels. The engravings can appear within a single panel, change from one panel to another, or run across multiple panels to create a larger pattern. The structural feasibility of each proposed design must comply with the technical requirements. As a guideline, engraving depth is 1.5 mm (8 mm panel) or up to 4.0 mm (12 mm panel).

Engraved panels are available in Carat, other colour lines on request.





## Service

### Warranty

Our products are manufactured to the highest quality standards. Production is subject to constant quality controls. This includes tests in third-party facilities, as well as in our in-house laboratories. If delivered products do not provide the specified performance, the warranty is valid, which covers the function of the panels and accessories. The warranty assumes that the instructions in the latest edition of the DIM - Design and Installation Manual have been followed.

### **Material properties**

The printed colour shades shown may differ from the original colour shades. The sample panels should be used for the exact identification and colour coordination of neighbouring building parts. Fibre cement panels owe their unique character to natural ingredients, among other things. Slight variations between the different production batches can therefore not be ruled out.

Differences in texture and colour between the individual panels are a natural part of the production characteristics and underline the vibrant character of the facade effect. Such colour differences are not covered by the warranty.



### We are here for you

With comprehensive consulting and service offers, we specifically address the needs of building owners, architects and planners in order to jointly develop qualified solutions. We support you with comprehensive expert advice, detailed documentation, technical manuals and the Swisspearl Architecture Magazine, which has become a renowned publication.

Our high-quality fibre cement products combine outstanding quality and durability to create solutions for aesthetic building envelopes and valuable living spaces. Our dedicated and competent employees are always there for you, your ideas and questions. We look forward to implementing joint projects.



### Inspiration from the Swisspearl Architecture Magazine

Numerous construction projects are carried out with Swisspearl products around the world every year. Architecture can and must do a lot. Climate change and the importance of sustainable construction are a challenge for everyone involved in the planning and realisation of a building.

The building envelope of the future enables maximum energy efficiency. With the rearventilated facade made of fibre-cement panels, Swisspearl offers an environmentally-friendly building shell. In our Swisspearl Architecture Magazine, we present architecturally unique and outstanding construction projects around the globe every year.

Get inspired - swisspearl.com



